Oak Specialist

Independent Living Unit 4- Community Living

Applying Learning

Unit 4 - Community Living

Lesson 1- Knowing which shop to buy from

Identifying a range of high street shops and knowing what they sell.

Lesson 3- Best Value

Comparing same items from different shop including price, quality and quantity.

Lesson 5- People who help us

Identifying emergency services and their roles.

Lesson 2- Putting shopping

away

Knowing where to store food in the kitchen and other items.

Lesson 4- Health support in the community

Who can support us with health and where to find help in the community.

Lesson 6- Travel in the community/ planning a journey Following steps to plan a journey and choose the correct mode of transport.

Lesson 6 - Travel in the community/ planning a journey

Teacher notes - Lesson 6 Travel in the community/planning a journey

Learning Intention: To plan a journey using public transport

- 1. Identify the different types of transport available to the public
- 2. Using Google Maps to plan a journey
- 3. Understanding a timetable
- 4. Buying a ticket
- 5. Planning your journey

Resources: paper and pen, visual support, access to the internet, examples of timetables

Independent Living

Travel in the community/ planning a journey

Applying Learning

Lesson stages

- 1. What public transport can I get?
- 2. How to use Google Maps
- 3. Understanding a timetable
- 4. Buying a ticket
- 5. Planning your journey



What public transport can I get?



Train



Taxi



Bus



Tram



Tube



Activity:

This activity requires the use of the internet. Please ensure you complete this activity with a parent or carer.

With a parent/carer visit Google Maps website online and complete the tasks below:

- 1. Enter a place you would like to visit in the search box.
- 2. Make a note of the distance it is away from where you live.
- 3. How long will the journey take?
- 4. Can you get to your chosen place by walking, cycling, or using public transport?

Understanding a timetable

There are lots of different timetables available to help you plan a journey. What information does a timetable have?

- Departure time
- Platform number





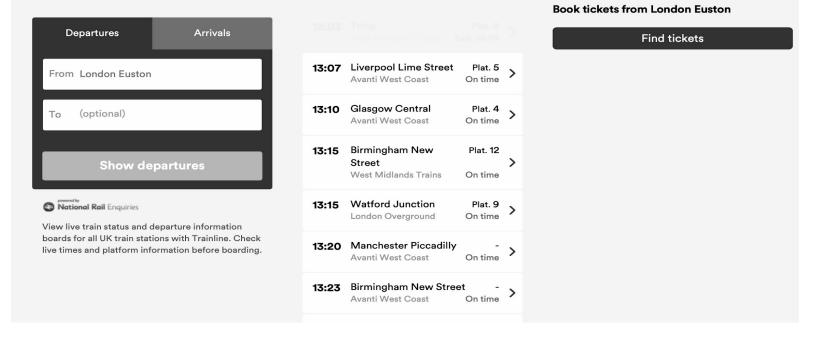
- Destination
- Price of the ticket



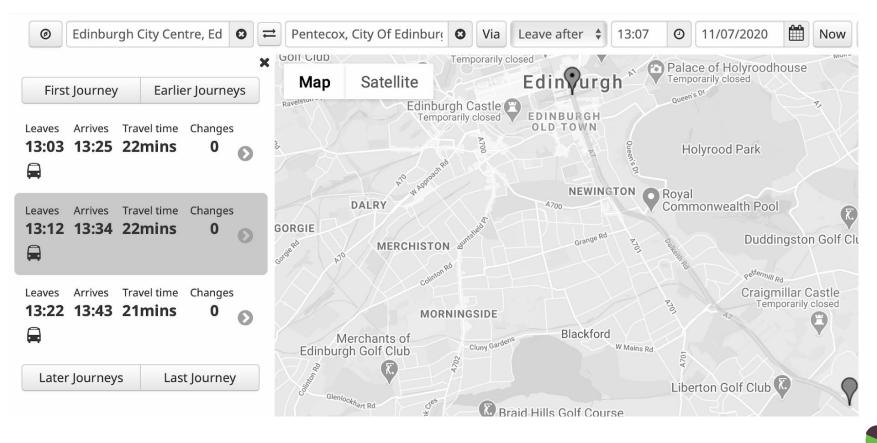


Train timetable:

Departures from London Euston



Bus timetable:



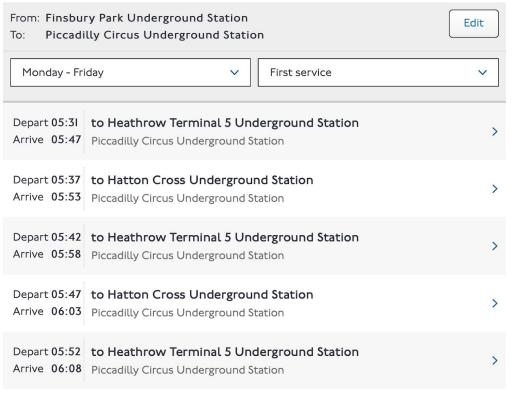
Tram timetable:

First and last tram times Enter your tram stops below to view the first and last tram times for the next seven days and the estimated journey time Salford Quays tram stop Show results \geq Manchester Airport tram stop Frequency - All lines from Monday 22 June Monday to Friday 06:00 to 19:00 every 10 minutes 19:00 to 23:00 every 20 minutes Saturday 06:00 to 08:00 every 20 minutes 08:00 to 18:00 every 10 minutes 18:00 to 23:00 every 20 minutes



Underground timetable:

Piccadilly line timetable



Buying a ticket:

Once you have planned where you are going and what mode of transport you will need, next you have to pay for your journey or buy a ticket.



Pay the driver

Tap a card



Self-service



Ticket office



Planning your journey:

Follow the steps to plan your journey:

- 1. Agree on where you are going
- 2. Use Google Maps to help you decide how you will travel bus, train, walk?
- 3. Where do you set off from?
- 4. What is your destination?
- 5. How long will it take?
- 6. Where will you buy a ticket or pay for your journey?
- 7. How much does it cost to travel?



15

Independent Living Community Living

Travel in the community/ planning a journey

Ask a parent or carer to help you collect physical copies of a variety of timetables from the train station or bus station and highlight desired routes.

Make it easier

Role play making a journey, taking it in turns to be the driver, ticket officer and customer. Calculate the cost of a ticket and a return. Plan the journey for 2 or more people - how much will it cost now?

Make it harder

More ideas

Ask a parent or carer to help you research online and discuss what other modes of transport are available:

Aeroplane

Bicycle

Boat/Ferry

Signposting

Independent Living:

- Building Understanding- Transport (Unit 4)
- Building Understanding- Planning a journey in the community (Unit 4)
- Applying Learning- Preparing for a trip (Unit 3)
- Applying Learning- Community safety (Unit 6)
- Applying Learning- Safety on transport (Unit 6)

17

References

Slide 7-Virgin Trains Pendolino (UK),Luxury Train Club, Flickr Attribution 2.0 Generic (CC BY 2.0) / Tram, Comune di Milano, Flickr Attribution 2.0 Generic (CC BY 2.0)/Modern red London bus,Hendra Lee, Flickr Attribution 2.0 Generic (CC BY 2.0) / London taxi, Cabbie50, Flickr Attribution 2.0 Generic (CC BY 2.0) / Baker street tube, tube station, london tube, train, underground, platform, london, bakerloo line, TFL, subway, Pxfuel

Slide 8- Google maps, Pixabay

Slide 14-Tap card, Pexels/Londonist20,Andy Thornley, Flickr Attribution 2.0 Generic (CC BY 2.0) / Hornchurch tube station 6,Oxyman, Wikimedia Commons / Crew-operated bus approaching Bromley town centre, David Kemp, Creative Commons Licence