Combined Science - Physics - Key Stage 4 - Electricity

Parallel Circuits Worksheet

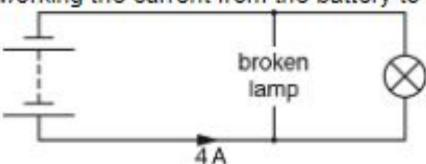
Miss Walrond



Q1.

A car's headlights are connected in parallel.

When one of the headlights is not working the current from the battery to the headlight circuit is 4A.



Noah says that when the broken lamp is replaced the 4A current will be shared between the two lamps, so each gets 2A. The total current from the battery will still be 4A. (You may assume that the lamps are alike.)

Do you agree with Noah?

Give reasons for your answer.

[2]

OCR, Twenty First Century Physics, Paper A182/02, June 2017.



Answers



Q1.

Mark scheme

Question	Answer/Indicative content	Marks	Guidance
1	Any TWO from:	2	no marks for no / yes, only reasons – ignore references to Noah
	voltage across each lamp equals battery voltage / current from the battery will increase / resistance of the circuit will decrease;		
	current through each lamp is 4A / the current from the battery is shared equally;		'current is shared' is NOT sufficient
	total current from battery is 8A		Do NOT allow '2A in each branch' as this is in the question
			m.p.3 also gains the first m.p.
	Total	2	

OCR, Twenty First Century Physics, Paper A182/02, June 2017.



In lesson Questions

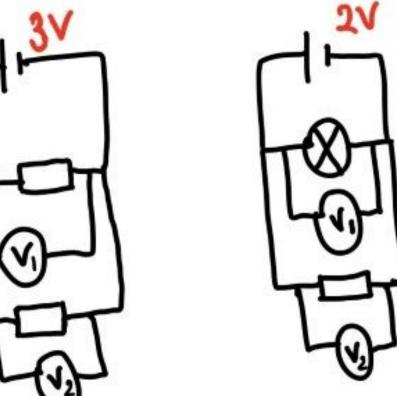


Independent Task: Potential Difference Answer the questions below.

1) Fill in the gaps:

In a parallel circuit the potential difference across each branch is the ______. The potential difference in each branch ______ the cell voltage.

2) Calculate the voltmeter readings for each of the circuits on the right.



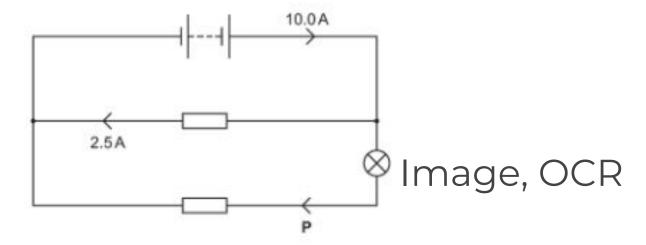


Independent Task: Current Answer the questions below.

1) Fill in the gaps:

In a parallel circuit the current _____ at a junction. This means that the ____ of the currents through each branch ____ the total current.

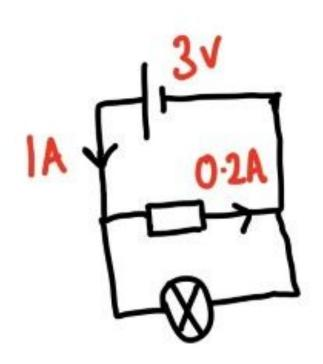
2) Calculate the current through point P.

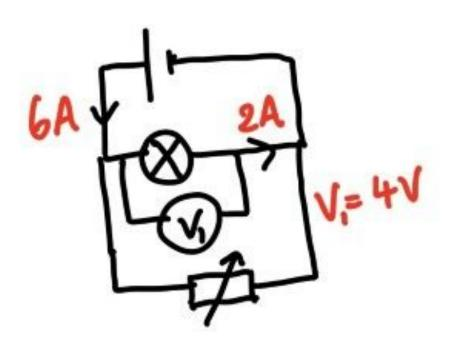




Independent task - problem solving Answer the questions below

Calculate the resistance of the lamp.





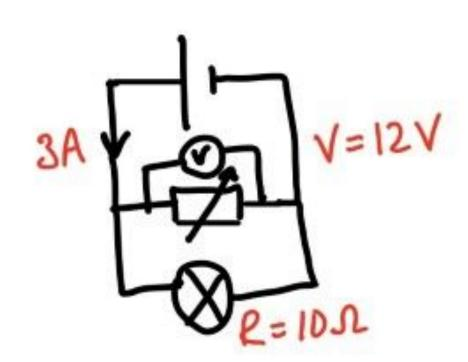
Calculate the resistance of the variable resistor.

Images, Miss Walrond



Independent task - problem solving 2 Answer the questions below

Calculate the resistance of the lamp.



Calculate the resistance of the variable resistor.

Images, Miss Walrond



Answers



Independent Task: Potential Difference

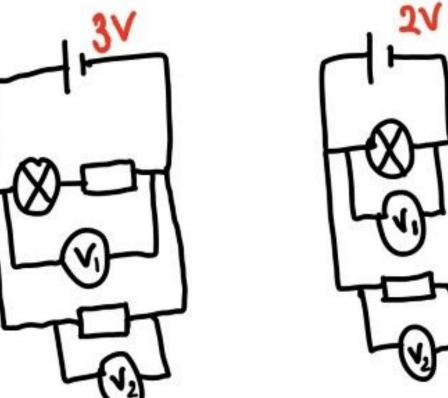
1) Fill in the gaps:

In a parallel circuit the potential difference across each branch is the **same**. The potential difference in each branch **equals** the cell voltage.

2) Calculate the voltmeter readings for each of the circuits on the right.

Circuit 1: $V_1 = 3 V, V_2 = 3 V$

Circuit 2 : $V_1 = 2 V , V_2 = 2 V$



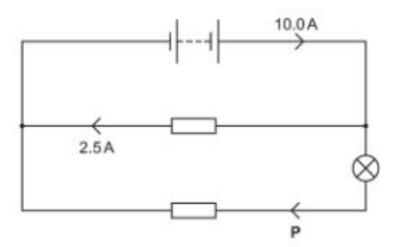


Review: Independent Task: Current

1) Fill in the gaps:

In a parallel circuit the current **splits** at a junction. This means that the **sum** of the currents through each branch **equals** the total current.

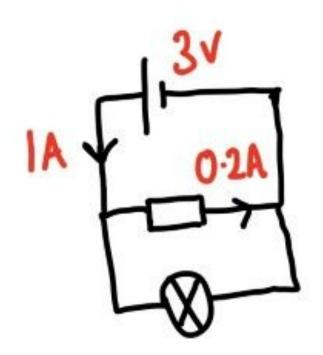
2) Calculate the current through point P. 7.5 A

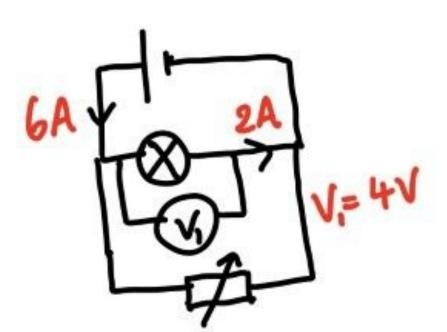




Review: Independent task - problem solving

Calculate the resistance of the lamp.





Calculate the resistance of the variable resistor.

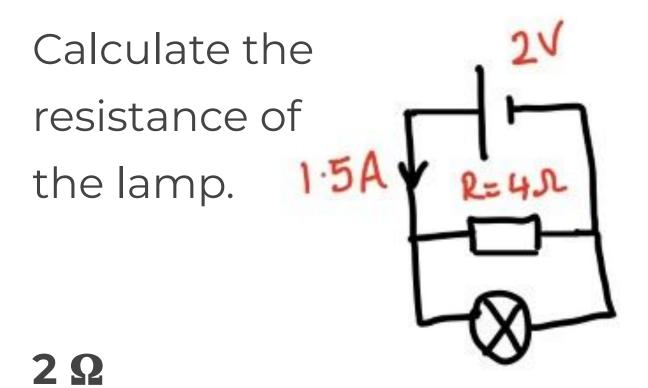
 1Ω

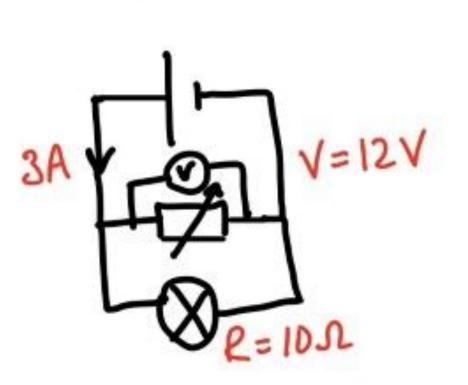
 3.75Ω

Images, Miss Walrond



Review: Independent task - problem solving 2





Calculate the resistance of the variable resistor.

 6.67Ω

