Reading and Understanding Pictograms Worksheet

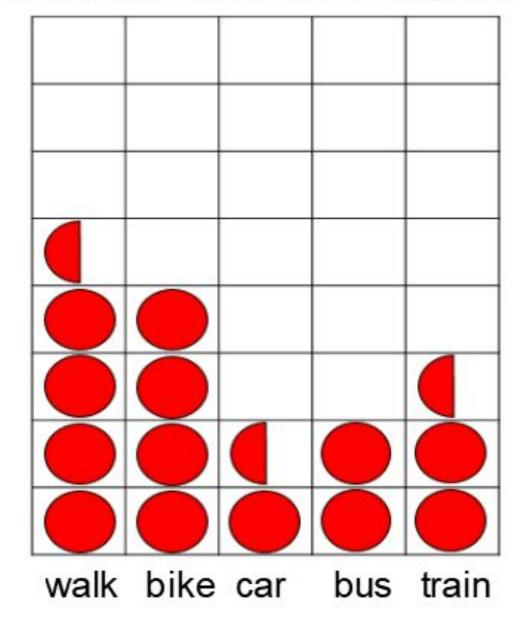
Mathematics

Miss Brinkworth



Main task Part A

Modes of transport used by pupils to travel from school on Tuesday afternoon



Each symbol



represents 2 pupils.

True or false?

- 1. 3 people travelled by car
- 2. Bus is the least popular mode of transport
- 3. 6 people travelled by train
- 4. I more person walked than went by bike
- 5. 2 more people went by train than by bus
- 6. Double the number of people went by bike than by bus


Challenge -


How many people were surveyed?

Why do you think most people walk to this school?



Main task part B











Main task part B

Questions

- 1. How many pupils in total came by bus?
- 2. Did more pupils walk from year 2 or year 3?
- 3. How many pupils in year 2 took the train?
- 4. The same number of pupils from each year came by motorbike, true or false?
- 5. How many more went by bike in Year 3 than in Year 2?

<u>Challenge</u> -

2 children from year 2 got a taxi. How would you represent this?

