Interpreting Line Graphs Worksheet

Mathematics

Mr Ward



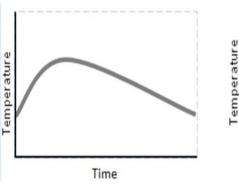
Talk Task

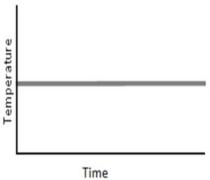
Can you match the statements with the line graphs?

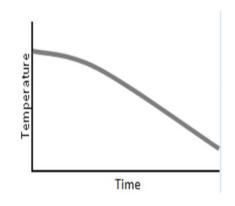
The temperature stayed the same all day

The temperature decreased across the day

The temperature increased and then decreased







morning the temperature decreased

In the

slowly

In the morning the temperature stayed the same In the morning the temperature increased In the afternoon the temperature decreased more quickly In the afternoon the temperature stayed the same In the afternoon the temperature decreased



Independent Task: Let's have a go

Look at the four different line graphs

What information is being presented?

Create a title and a suitable story for each graph.

