Citizenship - practising what we have learnt

# How would I respond to an exam question about my active citizenship investigation? Part 2

Mrs Baker




# Using BUG to analyse an essay question

Box around the command word/s

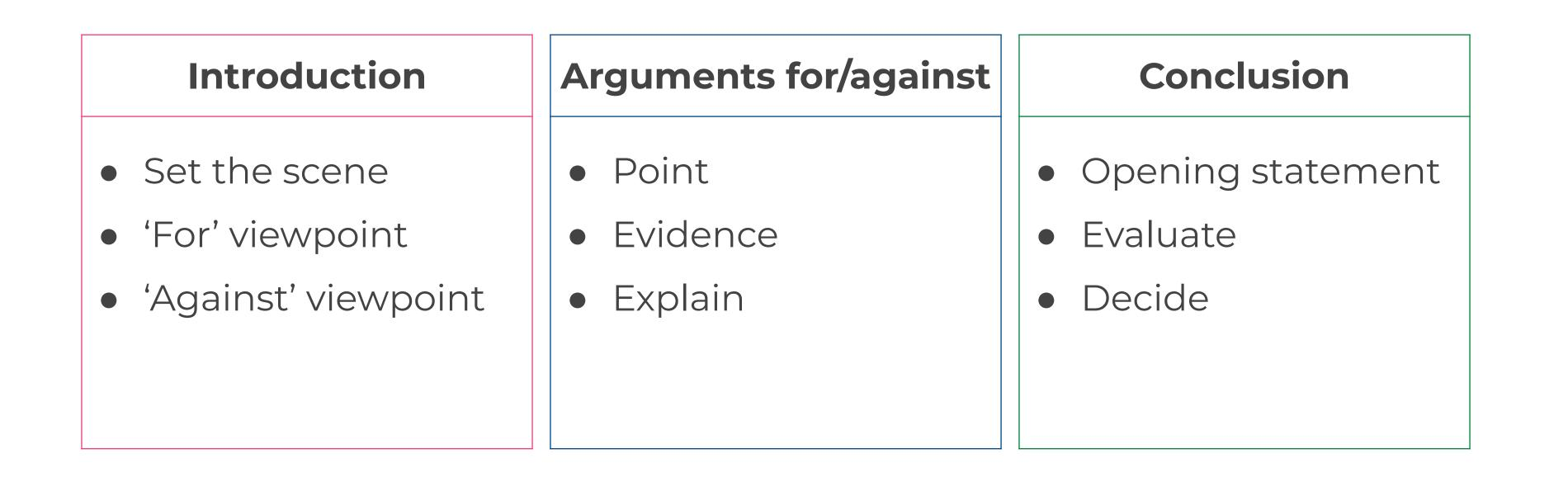
Underline key words/phrases

**Glance back at the question regularly** 





#### **Essay structure reminders**





#### **Essay sentence starters**

<b>Opposition – 'but'</b>	Reinforcing – 'and'	
• However	• Furthermore	
<ul> <li>Instead</li> </ul>	<ul> <li>In addition</li> </ul>	
<ul> <li>Although</li> </ul>	• Also	
<ul> <li>In contrast</li> </ul>	Besides	
Whereas	<ul> <li>Moreover</li> </ul>	
Nevertheless	One reason is	
On the other hand	• A further point is	
<ul> <li>Some people do not believe</li> </ul>	<ul> <li>Many people believe that</li> </ul>	



- For example
- For instance
- In other words
- In turn
- First of all
- Finally
- In conclusion
- It is clear that



#### Structuring an essay

- Introduction
- 2 arguments agreeing with statement
- 2 arguments disagreeing with statement
- Conclusion



#### Writing an argument

- Point
- Evidence
- Explain



# Task 8: using this question and Alia's answer, write an perfect repsonse.

Think about your role in your citizenship action project. Evaluate how successful you were individually and how successful your project was.

#### Box around the command word/s

Underline key words/phrases





# Task: evaluating your role example from Alia

Our active citizenship project aimed to teach younger students about the problem of homelessness in our local community. In my response, I will explain my role in the team and what I did to improve our impact, and I will set out how we went about this.

My role in the team was to organise a survey with as many Key Stage 3 pupils at our school as possible. We asked them questions including what the effects of homlessness are, why they think people become homeless and would they tell a friend or family member about the issue. **Our project was really successful. We** actually received 109 responses which is 9 more than our target of 100. This is because we planned a strategy to get responses. We asked the Key Stage 3 form tutors if we could speak to pupils about our project in form time as well as sharing the social media slide. We made a short presentation highlighting the key facts about homeless people including the difference between rough sleepers and other forms of homelessness. We then invited pupils to complete our short survey.



## Task: evaluating your role example from Alia

**Overall, our survey showed 80% of pupils** agreed with us that the issue of homelessnes is a priority in our local community, and that they would raise awareness of the problem with a friend or family member. This exceeded our target of 50%.

I learned a lot through my role in the project. I needed to be really well organised and work with my action team to plan the form tutor time presentation and the survey. I worked hard to ensure the tutor time was explained to the whole team so everyone knew their role.

real.


This was really helpful and helped us improve the questions. We also held a rehearsal of our tutor time activity so that we could see how it worked. We made some adjustments to our slides and this improved the impact of our action project.

#### I also decided to test our survey questions out on a few friends before we did it for



#### Task 5 feedback - self assessment

Improving Alia's answer	
Is there good citizenship <u>key words</u> and <u>explanation</u> of the <u>skills</u> ?	
Arethere <u>examples</u> to support how the skills were developed?	
Are there suggestions of how things could be <u>improved</u> for next time?	
Is there clear <u>evaluation</u> of how well things went with <u>evidence</u> ?	
Is there a clear conclusion that <u>answers</u> the question?	



Pixabay



#### **Practice questions in the style of AQA**

Explain two ways in which you demonstrated using teamwork in your active citizenship project. (4 marks) Summarise the secondary evidence you gathered at the research stage. (2 marks)

Evaluate its usefulness in relation to your issue /question. (4 marks)

Explain one feature of your planning process (2 marks)



#### Evaluate to what extent the planning of your investigation was useful in making your investigation a success (6 marks)



#### Practice questions in the style of Edexcel

Give two methods you used to plan your citizenship action project (2 marks )

Explain **two** examples of when you undertook primary research in your citizenship action project. (4 marks)

Explain two reasons why using an action plan was important in making your citizenship action project successful. (4 marks)



#### Practice questions in the style of OCR

Using your own experience of taking citizenship action, evaluate the research for your citizenship action.

- Your response should:
- Explain why careful research is important
- Describe your research
- Evaluate how your research could have been improved or extended

You can refer to citizenship actions in use across our whole course and other citizenship actions in your school.